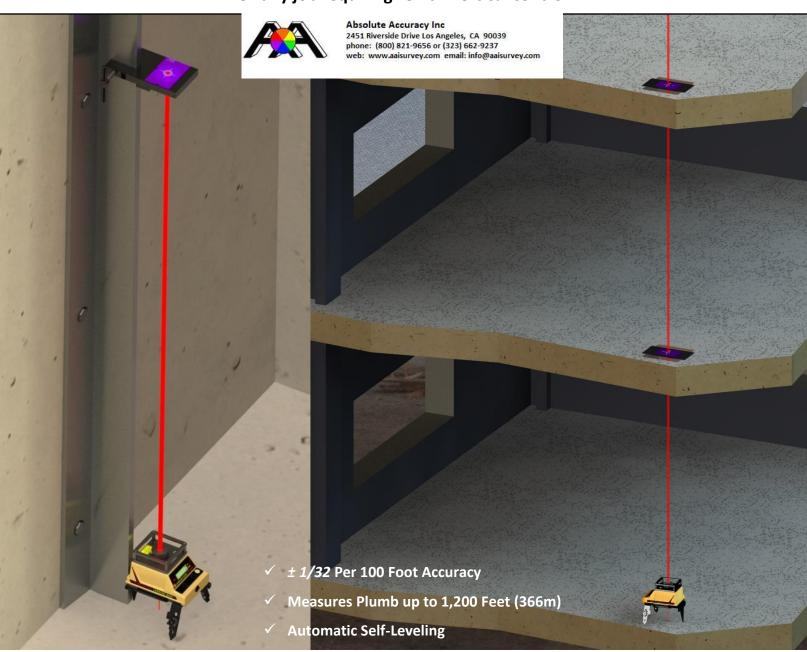
PRECISION PLUMB LASER

QUAD 1000

ACCURATE • VERSATILE • EASY TO USE

Elevator Shafts High-Rise jobs Towers Smoke Stacks Tank Distortion Measurement Or any job requiring zenith-vertical control

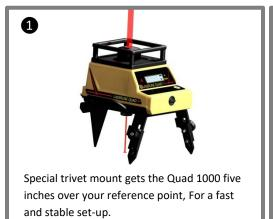







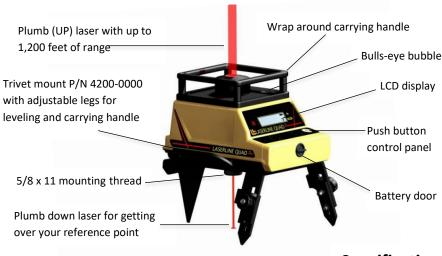
QUAD 1000 Long Range Precision Plumb Control

Three simple ways to get over your point









Exclusive target template with "ultra-bright" technology for the most visible and precise readings at any distance. Special hard coating protects graphics on the target face.

> Targets feature laser pass through allowing multiple readings at one time.

Specifications

LCD display

Self-Leveling: Electronic servo with variable temperature compensation

Self-Leveling Range: ± 2°

Plumb Beam UP Accuracy: ±5 arc seconds/ (± 1/32 per 100ft)

Plumb Beam UP Range: 1,200ft. (366m)

(Depending on conditions)

Plumb Beam UP Spot Size: At Source (.500" / 12.7mm) (Nominal) @300'/91m (.375"/9.52mm) 500' / 152m (.500"/ 12.7mm) 700' / 213m (.687"/ 17.46mm) 900' / 274m (.875"/ 22.22mm) 1,200' / 366m (1.15"/ 29.3mm)

Plumb Beam Down Accuracy / Range: 1 arc min. @ 15ft. (4.57m)

(For getting over a point)

Laser Wavelength: 635nm

Laser Power: 4.5mw up / 1.0mw down

U.S.A. CDRH Class IIIa

International IEC 60825-1 2014 Class 3R

U.S.A OSHA compliant: Meets all Federal and International standards Power Source: 4ea. D-cell alkaline batteries / 140 hrs. battery life

(Depending on conditions)

Operating Temperature: 0° to 122F (-18° to 50c) **Storage Temperature:** -4° to 158°F (-20° to 70°c) Dust and Water Sealed: To IP65 standards **Dimensions:** 6 ½ inch / 16.51cm = H

6 ½ inch / 16.51cm = W 9 1/4 inch / 23.5cm = L

Weight: 7.25 lbs. (3.28k)

Warranty: 24 months parts and labor for defected workmanship and material



1810 SE First Street Ste. H • Redmond, OR 97756

Phone: 541-548-0882 • Fax: 541-548-0892

Email: Laserline@laserline.net • Web: www.laserlinemfg.com



[YOUR LOCAL DEALER]